TaeguTec Solid End Mills Line

January 2020 www.taegutec.com

1/7







Ceramic End Mill Line for Difficult-to-Cut Materials







TaeguTec Solid End Mills Line New Product News

KEY POINT

TaeguTec has released the CERAMIC-SFEED, a new high productivity ceramic end mill line for nickel based super alloys machining.

The new ceramic end mill including the **TC3030** grade is optimally suited for machining of nickel based super alloys such as Inconel.


The new ceramic end mills get superior productivity compared to carbide end mills since it can be applied to high-speed and high feed machining due to its features such as unequal spacing of cutting edges, a high helix cutting angle and optimized edge geometry with cutting edge after-treatment.

The ceramic end mill line is available in both 4 flutes, 6 flutes corner radius types, as well as a high feed 4 flutes type. Please refer to the "Recommended cutting conditions" on page 8.

For further technical questions, please contact TaeguTec's product manager.

Features

- Optimal cutting edges for nickel based super alloys
- End mill line uses ceramic (SiAlON) series TC3030 grade
- High-speed, high feed end mill line increases productivity
- 4 flutes corner radius type: suitable for shouldering, slotting and ramping applications
- 6 flutes corner radius type: suitable for shouldering, facing and ramping applications
- 4 flutes high feed type: suitable for facing, ramping applications

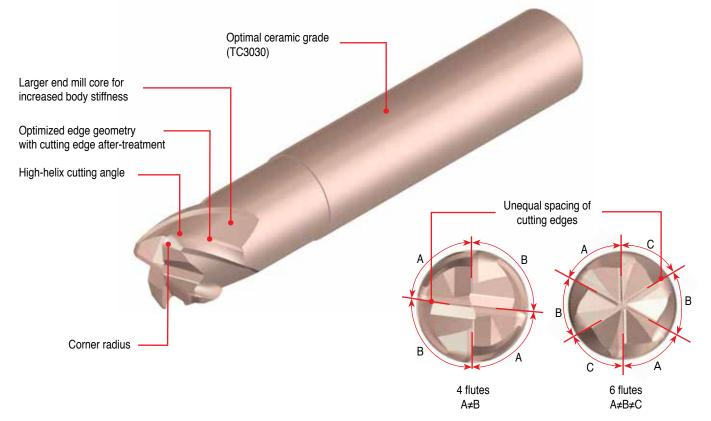




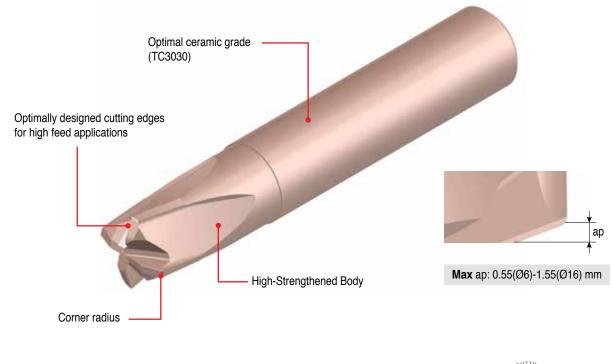




CRF 4/6 flutes end mill types



CRH High feed 4 flutes end mill type









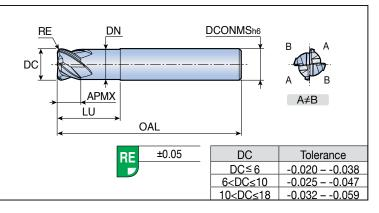
TaeguTec Solid End Mills Line **New Product News**

CRF 4



4 flute, Ceramic end mills







Decimation	Feed			Di	mension (n	nm)			Grade
Designation	(mm/tooth)	DC	RE	OAL	APMX	LU	DN	DCONMS	TC3030
CRF 4060 050 120	0.02-0.03	6	0.5	50	4.5	12	5.8	6	٠
<u>4080 100 160</u>	0.02-0.03	8	1.0	57	6.0	16	7.7	8	•
4100 100 200	0.02-0.04	10	1.0	63	7.5	20	9.6	10	•
4120 150 240	0.03-0.05	12	1.5	70	9.0	24	11.5	12	٠
4160 200 320	0.03-0.05	16	2.0	83	12.0	32	15.5	16	•
	1								dard itama

•: Standard items







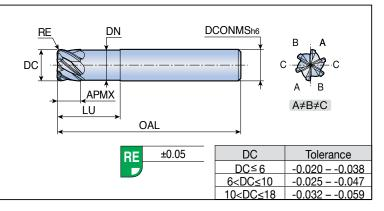
TaeguTec Solid End Mills Line **New Product News**

CRF 6



6 flute, Ceramic end mills







Desimation	Feed			Di	mension (n	nm)			Grade
Designation	(mm/tooth)	DC	RE	OAL	APMX	LU	DN	DCONMS	TC3030
CRF 6060 050 120	0.02-0.03	6	0.5	50	4.5	12	5.8	6	٠
6080 100 160	0.02-0.03	8	1.0	57	6.0	16	7.7	8	٠
6100 100 200	0.02-0.04	10	1.0	63	7.5	20	9.6	10	•
6120 150 240	0.03-0.05	12	1.5	70	9.0	24	11.5	12	•
6160 200 320	0.03-0.05	16	2.0	83	12.0	32	15.5	16	٠
. <u></u>									
									dard itoms

•: Standard items





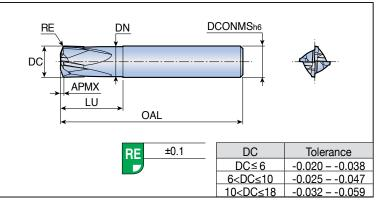


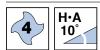
CRH 4



4 flute, Ceramic end mills for high feed milling







	Designation	Feed	Dimension (mm)							Grade
		(mm/tooth)	DC	RE	OAL	APMX	LU	DN	DCONMS	TC3030
RH	4060	0.1-0.15	6	0.7	50	0.55	12	5.8	6	٠
	4080	0.1-0.2	8	0.9	57	0.75	16	7.7	8	•
	4100	0.1-0.2	10	1.0	63	0.85	20	9.6	10	٠
	4120	0.1-0.3	12	1.4	70	1.15	24	11.5	12	•
	4160	0.1-0.3	16	1.8	83	1.55	32	15.5	16	•
_										

• RE: Program corner R



•: Standard items





(Unit: mm)

(Unit: mm)

ae: radial direction DOC

Recommended cutting conditions

CRF 4 teeth & 6 teeth

Diameter	Cutting speed Feed		Shoul	Slotting (CRF 4 teeth)	
Diametei	(m/min)	(mm/tooth)	ар	ae	ae
Ø6	300–1000	0.02-0.03	–0.6xD	-0.1xD	-0.05xD
Ø8	300-1000	0.02-0.03	-0.6xD	-0.1xD	-0.05xD
Ø10	300–1000	0.02-0.04	–0.6xD	-0.1xD	-0.05xD
Ø12	300-1000	0.03-0.05	-0.6xD	-0.1xD	-0.05xD
Ø16	300-1000	0.03-0.05	–0.6xD	-0.1xD	-0.05xD

• ae must not exceed a maximum 1 mm

• Apply a 30% reduction in feed during slotting, ramping (less 2.5°)

CRH 4 teeth

				()
Diameter	Cutting speed	Feed	Shoul	dering
Diametei	(m/min)	(mm/tooth)	ар	ae
Ø6	300–1000	0.1–0.15	-0.05xD	–0.6xD
Ø8	300–1000	0.1-0.2	-0.05xD	-0.6xD
Ø10	300–1000	0.1-0.2	-0.05xD	-0.6xD
Ø12	300–1000	0.1–0.3	-0.05xD	-0.6xD
Ø16	300–1000	0.1–0.3	-0.05xD	-0.6xD

• Apply a 30% reduction in feed during ramping (less 2.5°)

ap: axial direction DOC ae: radial direction DOC

ap: axial direction DOC

Programming tip

Diameter (CRH 4 teeth)	R Program	A Un-machined material thickness	
Ø6	0.7	0.35	A
Ø8	0.9	0.47	
Ø10	1.0	0.50	ap
Ø12	1.4	0.70	<u>R</u>
Ø16	1.8	0.95	

Optimal conditions for TaeguTec ceramic end mills

Recommendations	Details	Remarks
Down cutting	Down cutting is highly recommended Up cutting can lead to rapid wear of the cutting edge and the possibility of the workpiece material's hardened surface	Finish margin: over 0.3 mm
High cutting speed	By maintaining a high cutting speed, the cutting tool minimizes wear and damage by generating the heat needed to soften the material	
Do not use coolant	To prevent the occurrence of thermal crack, it is recommended not to use coolant or air blowing	Air blowing is only recommended for use when good chip evacuation is required
Tool holder	Recommendation for tool holding is a hydraulic chuck or a precision milling chuck for stable machining	Heating chuck is disabled
Do not remove built-up-edges	Do not manually remove any built-up-edge as this may cause damage to the insert's cutting edge	
		NDUSTRY



